

## MODEL: PJ-085AH | DESCRIPTION: DC POWER JACK

#### FEATURES

- 2.0 mm center pin
- 5 A rating
- shielded
- through hole
- 1 switch



.....

# ROHS

#### **SPECIFICATIONS**

parameter	conditions/description	min	typ	max	units
rated input voltage			24		Vdc
rated input current				5.0	А
contact resistance				30	mΩ
insulation resistance	at 500 Vdc	100			MΩ
voltage withstand	for 1 minute			500	Vac
insertion/withdrawal force		0.3		3	kg
operating temperature		-25		85	°C
life			5,000		cycles
flammability rating	UL94V-0				
RoHS	yes				

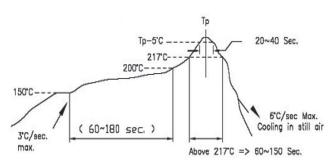
#### SOLDERABILITY

.....

Note:

parameter	conditions/description	min	typ	max	units
reel storage	at relative humidity <80%			40	°C
reflow soldering <sup>1</sup>	see reflow profile	255	260	265	°C
drying conditions2parts in reel: bake at 40°C ±5°C for 72 hoursparts removed from reel: bake at 40°C ±5°C for 10 hours					

It is recommended to reflow solder within 72 hours from opening vacuum packaging at a temperature <30°C & relative humidity <60%.</li>
When exceeding floor life by >72 hours.

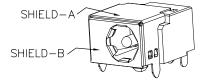


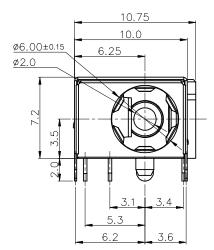
\* Time 25°C to Peak Temp. ---- 8 Minutes Max.

\* Time within 5°C of Actual Peak Temp. -- 20~40 Seconds

### **MECHANICAL DRAWING**

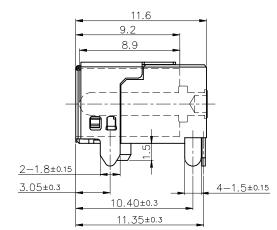
units: mm tolerance: X.X ±0.50 mm X.XX ±0.30 mm X.XXX ±0.15 mm PCB: ±0.05 mm

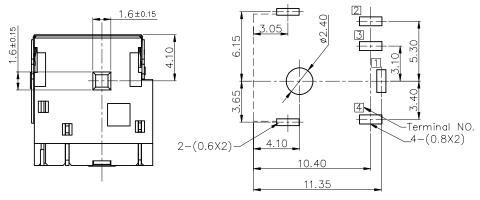




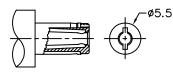
DESCRIPTION	MATERIAL	PLATING/COLOR
center pin	brass	nickel
terminal 1	brass	silver
terminal 2	phosphor bronze	silver
terminal 3	brass	silver
terminal 4	phosphor bronze	silver
shield A	brass	nickel
shield B	stainless steel	clean
housing	PA10T (UL94V-0)	black

.....





Recommended PCB Layout Top View



MATING PLUG Jack Insertion Depth: 9.2 mm

.....

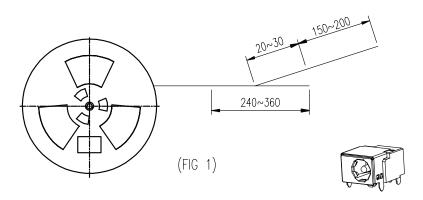
l• 1		
PJ-085AH		
Ø2.0 mm		

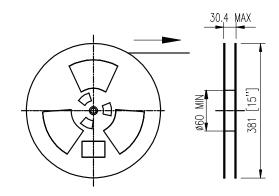
## PACKAGING

#### units: mm

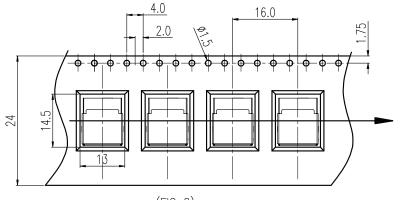
Reel Size: Ø381 mm Reel QTY: 500 pcs per reel

.....



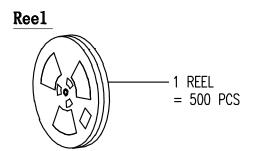


(FIG 3)



(FIG 2)

.....



.....

#### **REVISION HISTORY**

rev.	description	date
1.0	initial release	12/13/2018
1.01	brand update	10/30/2019
1.02	logo, datasheet style update	08/05/2022
1.03	product reengineered for improved manufacturability and production yield, see PCN for details	05/19/2023

The revision history provided is for informational purposes only and is believed to be accurate.

CUI Devices offers a one (1) year limited warranty. Complete warranty information is listed on our website.



.....

CUI Devices reserves the right to make changes to the product at any time without notice. Information provided by CUI Devices is believed to be accurate and reliable. However, no responsibility is assumed by CUI Devices for its use, nor for any infringements of patents or other rights of third parties which may result from its use.

CUI Devices products are not authorized or warranted for use as critical components in equipment that requires an extremely high level of reliability. A critical component is any component of a life support device or system whose failure to perform can be reasonably expected to cause the failure of the life support device or system, or to affect its safety or effectiveness.