IEC Appliance Outlet F, Screw-on Mounting, Rear Side, PCB-/Solder Terminal







See below:

Approvals and Compliances

Description

- Panel mount :

Screw-on mounting from rear-side

- 1 Function
- Connector , Pin temperature 70 °C , protection class I or II
- For PCB mounting

Technical Data

Material: Housing

Other versions on request

- For protection class II

References

Substitute for type P675/PC Alternative: protection class II version

Weblinks

pdf data sheet, html datasheet, General Product Information, Distributor-Stock-Check, Accessories, Detailed request for product

Ratings IEC	10A / 250VAC; 50Hz
Ratings UL/CSA	15 A / 250 VAC; 60 Hz
Dielectric Strength	> 4 kVAC between L-N
	> 2 kVAC between L/N-PE
	(1 min/50 Hz)
Allowable Operation Tempe-	-25 °C to 70 °C
rature	
IP-Protection	from front side IP20 acc. to IEC 60529
Insulation cover	Suitable for appliances with protection
	class I or II acc. to IEC 61140
Terminal	For PCB mounting: Ground terminal:

Solder terminal straight

PA6, black, UL 94V-0

appliance inlet/-outlet	F acc. to IEC 60320-3
	UL 60320-1, CSA C22.2 no. 60320-1
	(for cold conditions) pin-temperature 70
	°C, 10A, Protection Class I or II

Approvals and Compliances

Detailed information on product approvals, code requirements, usage instructions and detailed test conditions can be looked up in Details about Approvals

SCHURTER products are designed for use in industrial environments. They have approvals from independent testing bodies according to national and international standards. Products with specific characteristics and requirements such as required in the automotive sector according to IATF 16949, medical technology according to ISO 13485 or in the aerospace industry can be offered exclusively with customer-specific, individual agreements by SCHURTER.

Approvals

The approval mark is used by the testing authorities to certify compliance with the safety requirements placed on electronic products. Approval Reference Type: 5001

Approval Logo	Certificates	Certification Body	Description
W 05	KEMA Approvals	KEMA	Certificate Number: 71-104273, 71-104274 (PC I & PC II @ KEMA)
c FL °us	UL Approvals	UL	UL File Number: E103791
(11)	CCC Approvals	CCC	CCC Certificate Number: 2015180204000595 (PC I only / nur SK I)

Product standards

Product standards that are referenced

Organization	Design	Standard	Description
<u>IEC</u>	Designed according to	IEC 60320-1	Appliance couplers for household and similar general purposes
<u>IEC</u>	Designed according to	IEC 60320-3	Appliance couplers for household and similar general purposes
(VL)	Designed according to	UL 60320-1	Standard for Attachment Plugs and Receptacles
CSA Group	Designed according to	CSA C22.2 no. 60320-1	General Use Receptacles, Attachment Plugs, and Similar Wiring Devices

Application standards

Application standards where the product can be used

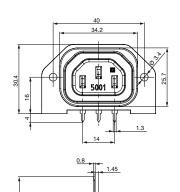
Organization	Design	Standard	Description
<u>IEC</u>	Designed for applications acc.	IEC/UL 60950	IEC 60950-1 includes the basic requirements for the safety of information technology equipment. $ \\$

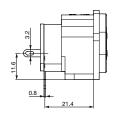
Compliances

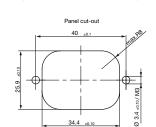
The product complies with following Guide Lines

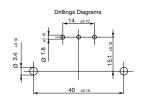
Identification	Details	Initiator	Description
C€	CE declaration of conformity	SCHURTER AG	The CE marking declares that the product complies with the applicable requirements laid down in the harmonisation of Community legislation on its affixing in accordance with EU Regulation 765/2008.
RoHS	RoHS	SCHURTER AG	Directive RoHS 2011/65/EU, Amendment (EU) 2015/836
©	China RoHS	SCHURTER AG	The law SJ /T 11363-2006 (China RoHS) has been in force since 1 March 2007. It is similar to the EU directive RoHS.
REACH	REACH	SCHURTER AG	On 1 June 2007, Regulation (EC) No 1907/2006 on the Registration, Evaluation, Authorization and Restriction of Chemicals 1 (abbreviated as "REACH") entered into force.

Dimensions [mm]









Config. Code

5001 - H - A B C 0- D - E

The characters are placeholders for the correspondingly keys of selections from the key tables.



Туре	Configuration key
protection class II	В
protection class I	X

5001	- H -	A B C	0- D - E	= Terminals
------	-------	--------------	----------	-------------

Terminal Ground	Configuration key
without terminal	0
PCB-terminal long (additional solder terminal)	6
Symbols similar as in table A	

5001 - H - A B C 0- D - E = Terminals

Terminal L	Configuration key
PCB-terminal standard	4

								_			
5001	_	Н	_	Α	В	C	0-	D	- E	= Color	

Color	Configuration key
Black	A

5001 - H - A **B** C 0- D - E = Terminals

Terminal N	Configuration key
PCB-terminal standard	4
Symbols similar as in table A	



Style	Configuration key
flange with through holes	2

All Variants

Туре	Terminals L / N	Terminal Ground	Color	Style	Features	Config. Code	Order Number
Protection class I	PCB-terminal (standard)	PCB-terminal long (additional solder terminal)	black	Flange with through holes	-	5001-X-4460-A-2	6182.0033

The listet variants should be available from stock Other versions on request www.schurter.com/contact

Most Popular.

Availability for all products can be searched real-time:https://www.schurter.com/en/Stock-Check/Stock-Check-SCHURTER

50 Pcs Packaging unit

Mating Inlets/Plugs

Category / Description

Plug Overview complete



4732, Mounting: Power Cord, Plug: IEC E, Cable	4732
4735, Mounting: Power Cord, Plug: IEC E, Cable	4735
9009, Mounting: Plug: IEC E, Screw clamps	9009
4733, Mounting: Power Cord, Plug: IEC E, Cable	4733
4736, Mounting: Power Cord, Plug: IEC E, Cable	4736
Plug further types to 5001	